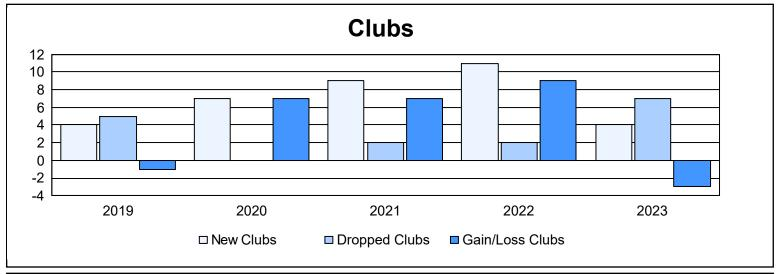
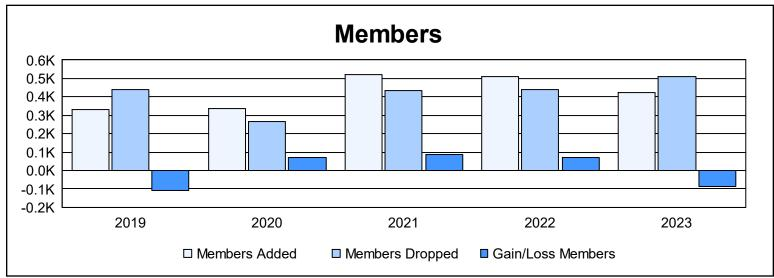
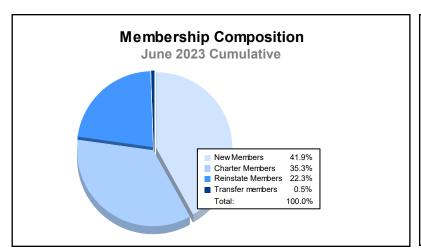
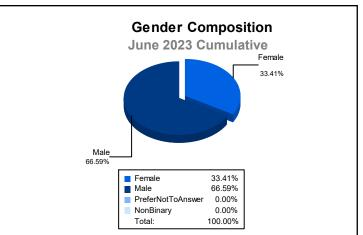
District 403 B1 As of June 2023 Cumulative

Year	New Clubs	Dropped Clubs	Gain/ Loss Clubs	New Members	Charter Members	Reinstate Members	Transfer Members	Total Member Added	Total Members Dropped	Gain/ Loss Members
2018-2019	4	5	-1	133	144	50	3	330	438	-108
2019-2020	7	0	7	119	205	14	1	339	266	73
2020-2021	9	2	7	202	283	37	0	522	436	86
2021-2022	11	2	9	167	321	21	2	511	439	72
2022-2023	4	7	-3	177	149	94	2	422	511	-89
Average	7	3	4	160	220	43	2	425	418	7









MBR0065 Page 2 of 2 12/8/2023 4:45:56PM